## **MAYER**®

AAAAA

MAYER

UU

## Aluminium Beam saws

The Mayer beam saw – as versatile as your challenges

# Quality & Reliability

## More than 70 years of experience

For over 70 years, MAYER has stood for the highest quality, precision and exceptional customer service. Our many years of experience in mechanical engineering guarantees quality, reliability and customer service.

It has always been our utmost concern to create a saw that is safe for both employees and the environment. Engines and energy sources will automatically turn off when they are not required Thanks to the heavy, solid and low vibration design of our saws, the thin out sawing technology uses only minimum energy and conserves resources.

Harring Felle flds, lol.



1966

1972

**Otto Mayer** founded the company

The first veneer cutting saws are built

Soon followed by panel sizing saws



1996

2000

2006

2011

Panel sizing saws become our main product

We start with the construction of vacuum feed systems

We develop angular systems for the chipboard industry


We are building one of the largest cutting systems for aluminium panels

60 years company anniversary

Our product range is extended by a high-performance MDF panel cutting machine

Two strong companies, one common success story





## Mayer: worldwide quality and reliability

Croune

As part of the Felder Group, we are globally available to you. Our production plants in Hall in Tirol and Lombach produce quality machines day after processing a wide range of materials for the use in trade, business and distribution of our high quality products.

customer needs after a targeted requirement analysis.

that your machine can be used productively from the very first day of use.

Through our worldwide customer service network, we ensure the short term availability of our service technicians as well as a smooth supply of spare parts. In addition, our customers benefit from individual inspection and maintenance packages and a competent service hotline for immediate

#### What's the content?

advanced line 250 advanced line 200 advanced line 160 advanced line 160 turn advanced line 130 advanced line 100 A machine for every challenge Software PC7000 More efficient More extras The world of Mayer saws




6-7 8-9 10-11 12-13 14-15 16-17 18-19 20-23 24-27 28-29 30-31

# advanced line 250 The strong

## The strongest in its class

Outstanding precision and cutting quality with maximum performance convince in every challenge. With saw motors of 55 or 75 kW power, the advanced line 250 achieves exceptional feed rates and cutting performance in every application. Together with numerous proven Mayer details, it is a top-of-the-range machine for the ultimate panel cutting of aluminum, non-ferrous metals and plastics.

Cutting length: 3200-4200 mm (& custom cutting lengths) Saw blade diameter: 860 mm Saw blade projection: 275 mm Feed speed: 0.2-60 m/min Motor power: 55–75 kW/50 Hz




Ball bearing steel roller tracks designed for heaviest materials.

omm



Variable saw blade height adjustment on ground trapezoid guides with backlash-free ball screw.







Pneumatic pressure unit behind the pressure beam.



# advanced line 200 The massive

## For exceptional challenges

The heavy machine body and the 43 kW saw motor guarantee a high cutting performance with excellent cutting quality even under the heaviest load. Equipped with all features an exceptional beam saw requires, the advanced line 200 is as strong as a bear in the cutting of aluminum, non-ferrous metals, and plastics.

Cutting length: 3200–4200 mm (& custom cutting lengths) Saw blade diameter: 670 mm Saw blade projection: 215 mm Feed speed: 0.2–60 m/min Motor power: 43 kW/50 Hz



Split pressure beam for perfect extraction results when cutting.







Pneumatically controlled vertical fastening unit for strip cuts.



Interchangeable cutting lips made of nonferrous metal.

# advanced line 160 The all rounder

## **Awarded Several Times**

The advanced line 160 is an innovative high-end machine and a true all rounder among beam saws for aluminum and non-ferrous metals. The solid and low vibration construction of the machine frame and the high precision linear guides guarantee optimum cutting results.

Cutting length: 3200-4200 mm (& custom cutting lengths) Saw blade diameter: 600 mm Saw blade projection: 180 mm Feed speed: 0.2-60 m/min Motor power: 35 kW/50 Hz



20 mm width

0

MAYER

mm

advanced line 160



Closed saw carriage cover for excellent extraction results.





Strip clamping jaws for strip cuts up to




Angular table with air cushions and rollers on all sides for energy-saving material handling.

# advanced line 160 turn The comfortable

## **User-friendly material handling**

The advanced line 160 turn offers comfortable operation for easy material handling without additional lifting equipment. The powerful table construction moves heavy, large sized boards and cut strip packages easily into the desired starting position for the next cut. With the preprogrammed table positions, the operator can take an ergonomic operating position even when processing small parts and work comfortably against the angle stop.



Convenient machining of small parts on the turntable.







## maximize your working comfort


# advanced line 130 The experienced

**66** Out of the daily requirements of our customers, we develop with passion efficiency for every cut. Hans Mayer


### Tailored exactly to customer needs

Each market and customer has their own special demands when it comes to panel cutting. According to these requirements, the advanced line 130 combines the extraordinary with the useful. Thanks to the solid construction and the powerful saw carriage, cutting forces are removed vibration free. With the efficient saw motor, the advanced line 130 cuts any aluminum, non-ferrous metals, and plastic up to 130 mm accurately and with high quality results.

Cutting length: 3200-4200 mm Saw blade diameter: 500 mm Saw blade projection: 142 mm Feed speed: 0.2-60 m/min Motor power: 24 kW/50 Hz



Automatic length measurement system for trimming cuts.





Ergonomically arranged controls on the side table.

# advanced line 100 The classic

## The result of decades of experience

The advanced line 100 impresses with a very solid construction, high precision and cutting accuracy. Excellent, dimensionally accurate cuts of aluminium, non-ferrous metals and plastics up to 100 mm are ensured by the 18 or 24 kW saw motor. The solid construction of the machine body and the excellent guidance of the saw carriage as well as the vibration free, high precision saw bearing are additional success factors for perfect cutting.

Cutting length: 2200–3200–4200 mm Saw blade diameter: 450 mm Saw blade projection: 125 mm Feed speed: 0.2–60 m/min Motor power: 18–24 kW/50 Hz




Mechanical rapid emergency stop.







Mobile support tables with lock.



Minimal quantity lubrication system with an ergonomically arranged control unit.

# a machine for every challenge

#### Perfection is in the detail

Each machine type stands for absolute excellence. The more diverse the requirement of the materials to be cut, the more paramount the small details become in determining the success of the entire process.

For our machine concepts, we have therefore developed numerous detailed solutions that capture every challenge exactly in a nutshell. Whether cutting hard or soft board materials, honeycomb and lightweight construction materials, rolled or cast aluminum panels - we find exactly the right solution for our customers. Even for shaped tubes or round bars, we guarantee to have the right product.

You can count on our state of the art technology, competence, innovative spirit and benefit from our many years of experience.

66





Feeding table with pneumatic pressure roller for exact angular cuts even of long components.

Interchangeable cutting lips made of nonferrous metal.



Multiple grippers for flexibility on different component widths.



The integrated strip catcher inside the extraction channel prevents scraps from entering the extraction system.



Minimum quantity lubrication system (MMS) integrated in the saw carriage for the main saw blade.





Ergonomic air cushion table with a long angle stop for easy operation and high angular accuracy at the cutting line.

# perfection and high **quality** in every detail

# Solution Sources Sources

#### PC7000

For technically demanding projects but also in daily operation, intuitive and intelligent software solutions guarantee the efficiency and productivity of the entire production process.

The PC7000 is the software for panel cutting. With the user-friendly control, both, single cuts and complex cutting plans, can be processed quickly and easily. Animated pictures and specific operating instructions during the work process ensure easy and safe operation of the machine at all times. With the individually configurable parameter list, the machine can be adapted exactly to the specific machining strategies.

The ergonomic control panel displays all controls in a clear and organized manner. In the software, all symbols are color coded for optional operation in touchscreen mode. The 24-inch widescreen monitor clearly displays all information, cutting plans and control messages. Machine data, maintenance instructions and error diagnosis elements can be called up in the status menu and the online connection ensures maximum machine availability. The controller is also prepared for connecting a label printer.







#### Manual programs

provide the operator with a quick introduction to machine operation. By dividing the software into a single, strip, layered or a dimension cut program, the operator can set up and execute a

#### Strip cutting program

00 0 MAYER 6 b 2843.lst - Label.tl 1 0 0 0 
 DOMLO
 Abushte

 322.0
 Call

 288.0
 Call

 146.0
 Call

 128.0
 Call

 128.0
 Call

 128.0
 Call

 128.0
 Call

 128.0
 Call

 128.0
 Call

 138.0
 Call

 98.0
 Call
3040.0 73.0 Ø . 0.0 0.0 0.0 0

۲

C

0

Entering of parameters is clearly and visually supported. Remaining quantities are calculated immediately and offset in colour. For periodic adaptations the created cutting plans can be

#### Single cut program

MAYER

8 00 D

Clearly arranged, the operator selects the desired manual cutting option and receives the graphic feedback about the calculated machining result immediately after the dimension entry. No matter if absolute dimensions or chain dimensions - after a few clicks the machine is prepared for cutting.

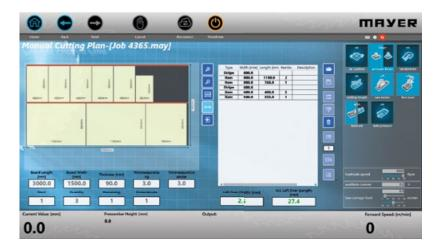


#### Individual parameters

Every company has its own processing strategy. A parameter list is available to the operator for processing strategy can be changed quickly and easily depending on the material.

#### Prompt cutting plans

Simple cutting plans do not need cut optimization . With the help of the software, the operator can act quickly and configures his cutting plan directly on the machine. All necessary information about the cutting result is immediately displayed. For recurring processing, the operator saves the cutting plan directly in the machine database.



#### Carry out cutting plans

Saved cutting plans are accessed and executed in the command center. Continuous graphics guide the operator through the cutting plans. All feedback from the controller and information about the processed components are clearly displayed on the 24" widescreen monitor. The cutting plans to be processed can be checked in advance through adaptive simulations. This allows the source of errors to be eliminated almost entirely.

#### Complex projects


Each project has its unique challenges. The interactive feedback from the command center helps to keep track of complex cutting plans. The label information is immediately linked to the component and identifies it for further process steps.

		-	П		
1.5	4		-	Ŧ	-
	-	-	-	4	
	4	11.00	-	÷	-
	4	-	-	+	-
	-		-		100
-					
				-	
(			2	e	3.
(			2	c	10
(		Alve: Jr			1
		74			3

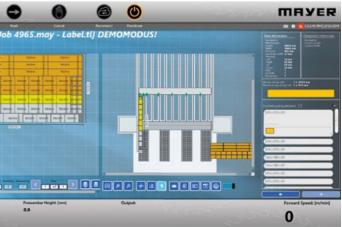
#### Service & Diagnosis

Visual feedback about machine data, simple machine maintenance and optical troubleshooting with the possibility of a secure online connection ensure maximum machine availability. Efficiency and performance guarantee maximum productivity.

0.0







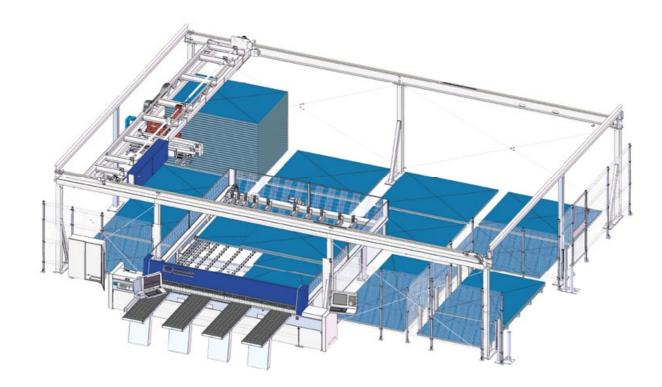


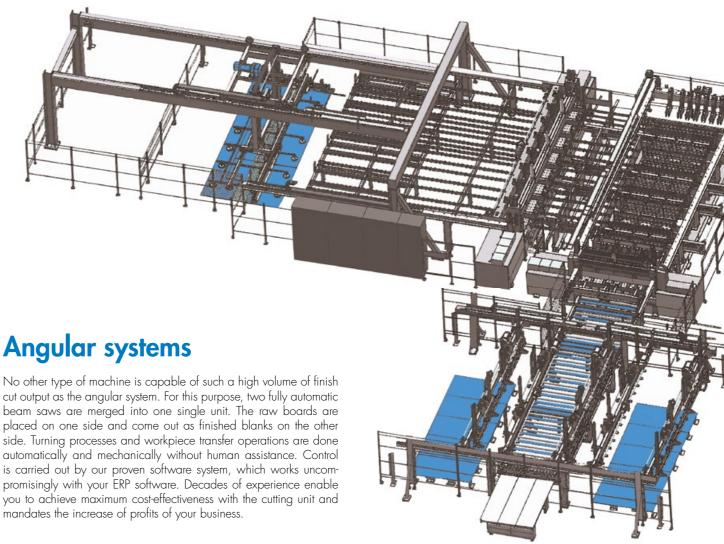
# more efficient

#### Vacuum feed with line gate

The great advantage of this system is the ability to feed different types of panels without human assistance. While on a lifting table only one type of panel can be processed the line gate processes several raw panel stacks simultaneously. Depending on the requirements for the processing of different panels, we design your system with several storage areas.

- For cutting or nesting machines or for both at once.
- Scalable feeding solution with line gate and a flexible number of storage locations for the forklift depending on the space available and the capacity requirements of your cutting unit.
- Maximize the capacity of your cutting machine by integrating a pre-stacking table.
- Optional slewing gear in the loading unit.
- Variable panel dimensions.





#### **Angular systems**

cut output as the angular system. For this purpose, two fully automatic beam saws are merged into one single unit. The raw boards are placed on one side and come out as finished blanks on the other side. Turning processes and workpiece transfer operations are done automatically and mechanically without human assistance. Control is carried out by our proven software system, which works uncompromisingly with your ERP software. Decades of experience enable you to achieve maximum cost-effectiveness with the cutting unit and mandates the increase of profits of your business.

Cutting length of the longitudinal saw: 3200-9000 mm Cuting length of the crosscut saw: 1200-3200 mm Motor power: 18–75 kW Saw blade diameter: 450-860 mm Cutting height: 120-260 mm

#### Mayer angular systems stand for:

- Precise, reliable process control results in maximum cutting capacity.
- Maximum availability through high-quality German engineering.
- Concepts for every performance range with package heights up to 260 mm and sawing capacities up to 75 kW.
- Latest control technology with standard components and open systems.
- Adapted handling equipment for all panel products.
- Each system is tailored to our customers and their requirements.



• Finished cut quality and maximum availability thanks to the latest sawing technology in heavy industrial design.

# more efficient

## Each material has its own solution

The range of board materials available on the market today is enormous. In addition to machining aluminium and wood, we also achieve excellent results cutting plastics with specially configured machines.

Every year, new plastic compounds are produced, resulting in new semifinished products, various non-ferrous metal alloys and new compsite materials. This is an incentive for us to adapt our solutions to your requirements. Benefit from our decades of experience and our process-oriented solution approaches. With state-of-the-art technologies and customised software solutions, every single machine becomes part of your overall concept.

Tell us about your requirements. Together, we will examine your cutting processes and with you develop an exact solution that brings your company the necessary efficiency and cost savings.

66





## Additional services to meet individual needs

Our biggest concern is the individual optimization of your production process. No matter the challenge, we create customized production solutions - flexible, innovative and "Made in Germany."

- Optimization programs
- Electronic storage system
- Area storage
- High bay racking
- Stacking system
- Extraction systems

#### **Production program**

- Beam saws for wood, plastic, non-ferrous metals, composites, gypsum and cement fibreboard
- Feed systems for beam saws (lifting table, vacuum feed)
- Fully automatic angular systems
- Custom solutions for panel sizing



# **special** solutions **for special** challenges

# the world of mayer Saws



kappa automatic 140 wood & plastic



kappa automatic 100 wood & plastic



kappa automatic 120 wood & plastic



kappa automatic 80

### **Our machines – your success**

We want to give you the perfect tool for your success story. For more than 70 years, we have been working towards this goal, creating with passion, tradition and innovation unique beam saws that can handle every material and every challenge.



advanced line 250 aluminum & plastic



advanced line 160 aluminum & plastic



advanced line 100 aluminum & plastic





advanced line 200 aluminum & plastic



advanced line 130

## **a world** full of **choices** and **possibilities**



#### **FELDER GROUP** KR-Felder-Straße 1

A-6060 HALL in Tirol

- Tel. 01908 635000 www.mayer.uk Kontakt
- Tel. 0906625756 www.mayer.ie Kontakt
- Tel. 1800 274 3040 <u>www.mayer.in</u> <u>Kontakt</u>
- Tel. +43 5223 58500 <u>www.mayer.int</u> <u>Kontakt</u>

Follow us on Facebook, Instagram, LinkedIn and Youtube.